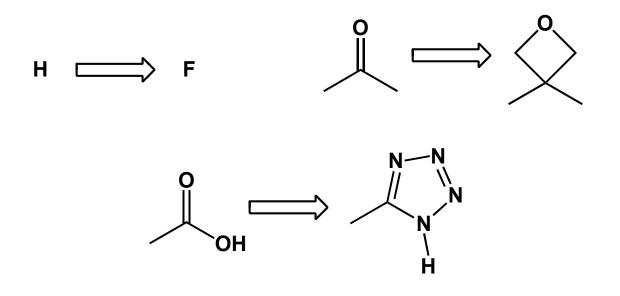
# **Application of Bioisosteres in Drug Design**



## **Contents**

1. Introduction

~What are Bioisosteres?

- ~Drug-like Concepts
- 2. Application of Isosteres in Drug Design
  - ~Fluorine as an Isostere of Hydrogen
  - ~Carboxylic Acid Isosteres
  - ~Phenol Isosteres
  - ~Amide and Ester Isosteres
  - ~Phenyl Ring Isosteres
- 3. Oxetanes in Drug Discovery
  - ~Physicochemical Properties of Oxetanes
  - ~Oxetanes as Isosteres
  - ~Preparation of Oxetanes
- 4. Summary

### 1. Introduction

## What are bioisosteres?

Isostere

### • The isostere concept was formulated by Irving Langmuir in 1919.



*J. Am. Chem. Soc. 1919, 41, 1543* The octet theory of valence indicates that if compounds having the same number of atoms have also the same total number of electrons, the electrons may arrange themselves in the same manner. In this case the compounds or groups of atoms are said to be **isosteric**. Such compounds should show remarkable similarity in physical properties, that is, in those properties which do not involve a separation of the atoms in the molecule.

**Irving Langmuir** 

Isosteres were initially defined as those compounds or groups of atoms that have the same number and arrangement of electrons.

Table 1.	Groups of	Isosteres	as Id	entified by
Langmui	r			

	Langmun	
	groups	isosteres
	1	H <sup>-</sup> , He, Li <sup>+</sup>
	2	O <sup>2–</sup> , F <sup>–</sup> , Ne, Na <sup>+</sup> , Mg <sup>2+</sup> , Al <sup>3+</sup>
	3	S <sup>2-</sup> , Cl <sup>-</sup> , Ar, K <sup>+</sup> , Ca <sup>2+</sup>
_	4	$Cu^{2-}, Zn^{2+}$
efined as	¥	$\downarrow$
ups of atoms	8	N <sub>2</sub> , CO, CN <sup>-</sup>
•	9	$CH_4$ , $NH_4^+$
ber and	10	CO <sub>2</sub> , N <sub>2</sub> O, N <sub>3</sub> <sup>-</sup> , CNO <sup>-</sup>
S.	Ļ	Ļ
0.	20	$MnO_4^{-}, CrO_4^{2-}$
	21	SeO <sub>4</sub> <sup>2-</sup> , AsO <sub>4</sub> <sup>3-</sup>

# • A further extension to this concept of isosteres came about in 1925 with Grimm's Hydride Displacement Law.

"Atoms anywhere up to four places in the periodic system before an inert gas change their properties by uniting with one to four hydrogen atoms, in such a manner that the resulting combinations behave like pseudoatoms, which are similar to elements in the groups one to four places respectively, to their right."

Table 2.	Grim	m's Hydrid	le Displac	ement La	w
С	Ν	О	F	Ne	Na
	CH	NH	OH	$\rm FH$	_
		$CH_2$	$\rm NH_2$	$OH_2$	$FH_2^+$
			$CH_3$	$NH_3$	$OH_3^+$
				$CH_4$	$\mathrm{NH_4^+}$

#### • Erlenmeyer further broadened Grimm's classification in 1932.

Isosteres were redefined as atoms, ions, and molecules in which the peripheral layer of electrons can be considered identical.

Table 3. Isosteres Based on the Number ofPeripheral Electrons

	no. of peripheral electrons					
4	5	6	7	8		
$egin{array}{c} N^+ \ P^+ \ S^+ \ As^+ \ Sb^+ \end{array}$	P As Sb	S Se Te PH	Cl Br I SH PH <sub>2</sub>	CIH BrH IH SH <sub>2</sub> PH <sub>3</sub>		

### Bioisostere

The emergence of the concept of bioisoteres as structurally distinct compounds recognized similarly by biological systems has its origins in a series of studies published by Erlenmeyer in the 1930s.

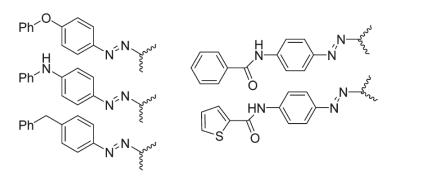
The term **"bioisostere**" was introduced by Harris Friedman in 1950 who defined it as compounds eliciting a similar biological effect.

More recently this definition of bioisosteres has been broadened by Burger as

#### "Compounds or groups that possess near-equal molecular shapes and volumes, approximately the same distribution of electrons, and which exhibit similar physical properties."

Prog. Drug Res. 1991, 37, 287

Erlenmeyer showed that antibodies were unable to discriminate between phenyl and thienyl rings or O, NH, and  $CH_2$  in the context of artificial antigens.



#### the changes induced by the application of bioisosteres

The design of bioisosteres introduces <u>structural changes</u> that can be beneficial or deleterious depending on the context.

size, shape, electronic distribution, polarizability dipole, polarity, lipophilicity, pK<sub>a</sub> In the contemporary practice of medicinal chemistry The development and application of bioisosteres have been adopted as a fundamental tactical approach useful to address <u>a number of aspects</u> associated with the design and development of drug candidates. improving potency, enhancing selectivity, altering physical properties reducing or redirecting metabolism, eliminating or modifying toxicophores acquiring novel intellectual property

#### Classical and Nonclassical Bioisosteres

classical bioisostere

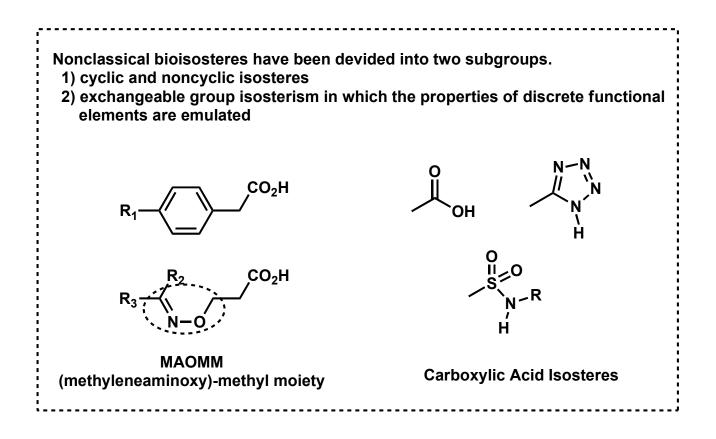
Chem. Rev. 1996, 96, 3147

Classical bioisosteres represent the results of an early appreciation of the concept and encompass structurally simple atoms or groups.

<b>1) monovalent atoms or groups</b> D and H F and H	3) trivalent atoms or groups –CH=, –N=
NH <sub>2</sub> and OH RSH and ROH F, OH, NH <sub>2</sub> and CH <sub>3</sub> CI, Br, SH and OH	<b>4) tetrasubstituted atoms</b> R <sub>4</sub> C, R <sub>4</sub> Si, R <sub>4</sub> N <sup>+</sup>
2) divalent atoms or groups C=C, C=N, C=O, C=S -CH <sub>2</sub> -, -NH-, -O-, -S-	5) ring equivalent

nonclassical bioisostere

Nonclassical bioisosteres are structually distinct, usually comprise different number of atoms and exhibit different steric and electronic properties.



## Drug-like Concepts

The application of guidelines linked to the concept of drug-likeness, such as the "rule of five", has gained wide acceptance as an approach to reduce attrition in drug discovery and development.

#### Lipinski's Rule of Five

Adv. Drug. Del. Rev. 1997, 23, 3

Lipinski's rule states that, poor absorption or permeability is more likely when...

- the molecular weight is greater than **500** daltons
- the clogP(the calculated 1-octanol-water partition coefficient) is greater than 5
- the number of hydrogen-bond donors(OH, NH) is more than 5
- the number of hydrogen-bond acceptors(O, N) is more than **10**

#### Lipophilicity in Drug Discovery

#### Expert Opin. Drug Discov. 2010, 5, 235

٦

The role of **lipophilicity** in determining the overall quality of candidate drug molecules is of paramount importance. Recent developments suggest that, as well as determining pre-clinical ADMET (absorption, distribution, metabolism, excretion and toxicology) properties, compounds of optimal **lipophilicity** might have increased chances of success in development.

#### Solubility

**logP > 3**  $\longrightarrow$  only 1% were soluble (having kinetic solubility > 250 µg/mL) **logP < 3**  $\longrightarrow$  50% were soluble

#### Permeability

logP > 1.7 for MW 350 - 400	logP > 3.1 for MW 400 - 450	to achieve high permeability
logP > 3.4 for MW 450 - 500	logP > 4.5 for MW > 500	

#### **Clearance and Metabolism**

With respect to metabolic stability, logD < 3 is desirable.

On the other hand, **reducing logD leads to increasing renal clearance**. 50% of the compounds that showed net renal **secretion** had calculated **logD < 0** 50% of the compounds that showed net renal **reabsorption** had calculated **logD > 1.2** 

### Bioavailability

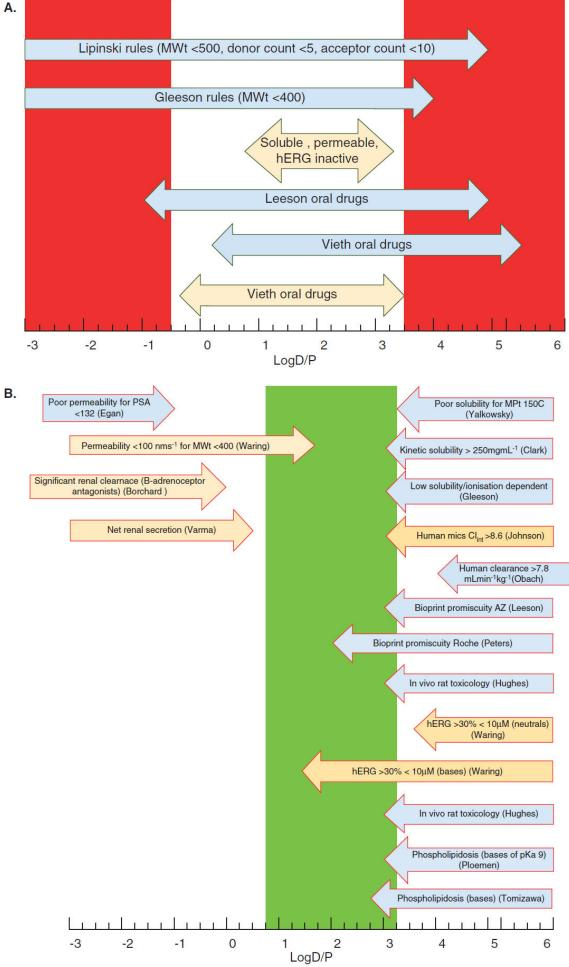
Bioavailability can be considered to be a composite of the effect of solubility, permeability and metabolic stability.

It has been suggested that the optimal range is 0 < logP < 3, 1 < logD < 3

### Toxicity

In principle, more lipophilic compounds might be expected to be more promiscuous, that is, lack of selectivity. So **more lipophilic compounds are likely to be more toxic**.

- hERG potencies diminish significantly as logD increases
- the risk of a compound causing phospholipidosis increases if logP<sup>2</sup> + pK<sub>a</sub><sup>2</sup> is > 90
   → for a base with a pK<sub>a</sub> of 9, logP < 3 is desirable.</li>
- the average CYP inhibition are significantly lower for compounds with logP < 3</li>



(A) shows the regions of lipophilicity where good overall compounds are distributed (B) shows where properties are compromised for logD(orange) and logP(light blue)

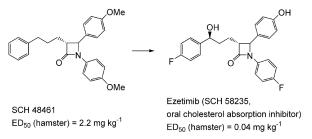
## 2. Application of Isosteres in Drug Design

#### Fluorine as an Isostere of Hydrogen

The unique properties of fluorine have led to its widespread application in drug design as an isostere for hydrogen, since incorporation of fluorine can productively modulate a range of properties of interest to medicinal chemists.

### Metabolic stability

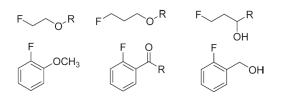
block the metabolically labile site with a fluorine substituent, hoping that the small fluorine atom will not impair the binding to the target protein



#### The effect on molecular lipophilicity

The effect on molecular conformation

A survey of 293 pairs of molecules that differed only by a F-for-H exchange revealed that the average lipophilicity(logD) increased by 0.25 log units. But there are quite a number of cases (shown below) for which an H to F substitution decreases lipophilicity.



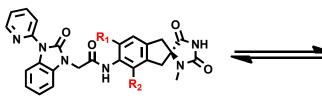
A close inspection of these cases revealed that all compounds were found to have at least one low-energy conformer with an  $O\cdots$ F distance smaller than 3.1 Å.

# $\alpha$ -fluorinated carbonyl derivatives favor a conformation in which the C-F and C=O bonds adopt a trans orientation to align the dipoles in an antiperiplanar.

x H F <i>trans</i> 180°	$ \begin{array}{c} & & \\ & & $
X NH2	preference for <i>trans</i> $7.5 \text{ kcal mol}^{-1}$
OCH <sub>3</sub>	4.5 kcal mol <sup>-1</sup> 2.2 kcal mol <sup>-1</sup>
<u>СН3</u> Н	1.68 kcal mol <sup>-1</sup>

The modestly prefered(~0.4 kcal/mol) conformation of benzyl fruoride projects the C-F bond orthogonal to the aryl ring, stabilized by donation of electron density from the aryl  $\pi$ -orbital into the  $\sigma$ \*C-F antibonding orbital.

The electrostatic interaction between  $F(\delta^-)$  and  $NH(\delta^+)$  has a effect on conformational preferences



When R<sub>1</sub>=H and R<sub>2</sub>=F ~3 kcal/mol favored

When  $R_1 = F$  and  $R_2 = H$ ~3 kcal/mol favored

ChemBioChem 2004, 5, 637

## The effect on the pK<sub>a</sub>

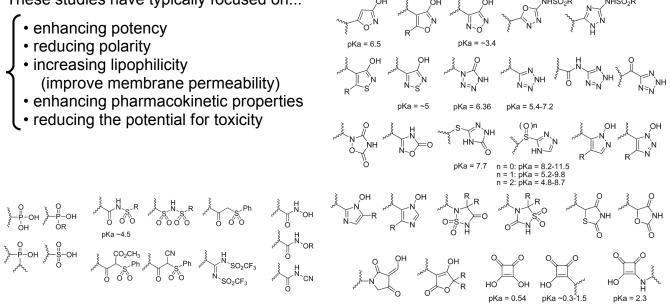
As the most electronegative atom, fluorine has a very strong effect on the acidity or basicity of nearby functional groups.

amine	$pK_a$	acid	$pK_a$
$\mathrm{CH_3CH_2NH_3}^+$	10.7	CH <sub>3</sub> CO <sub>2</sub> H	4.76
CH <sub>2</sub> FCH <sub>2</sub> NH <sub>3</sub> <sup>+</sup>	9.0	$CH_2FCO_2H$	2.66
$\mathrm{CHF_2CH_2NH_3}^+$	7.3	CHF <sub>2</sub> CO <sub>2</sub> H	1.24
CF <sub>3</sub> CH <sub>2</sub> NH <sub>3</sub> <sup>+</sup>	5.7	CF <sub>3</sub> CO <sub>2</sub> H	0.23

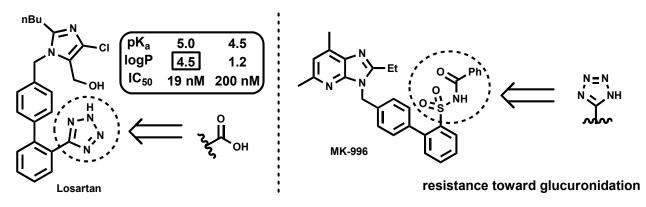
### Carboxylic Acid Isosteres

Isosteres of carboxylic acid have been studied extensively. These studies have typically focused on...

- enhancing potency
- · reducing polarity
- increasing lipophilicity
- (improve membrane permeability) enhancing pharmacokinetic properties
- reducing the potential for toxicity

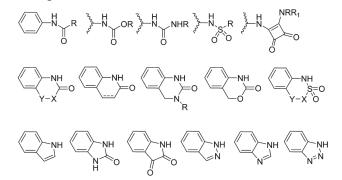


#### application (Angiotensin II receptor antagonists)



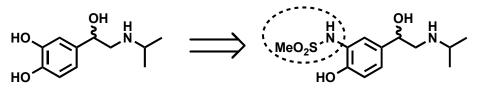
#### **Phenol** Isosteres

Phenol and catechol isosteres were typically designed to ovecome pharmacokinetic and toxicological limitations.



A range of useful surrogates are well-established. The structural diversity, electronic properties, lipophilicity, and size of these functionalities varies widely, providing ample flexibility to customize for a special application.

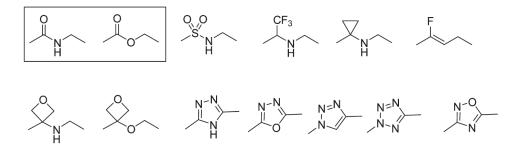
#### application (Non-selective β-adrenoceptor agonists)



resistance toward COMT(catechol O-methyl transferase)

#### **Amide and Ester Isosteres**

Amide isosteres have typically been of interest as a means of modulating polarity and bioavailability, while ester isosteres have frequently been developed to address metabolism issues since esters can be repidly cleaved in vivo.

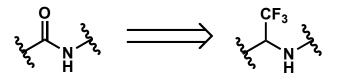


## trifluoroethylamines as amide isosteres

Amide isosteres have been focused on in the context of peptidemimetics.

Many amide replacements are known which retain the geometry of the amide bond or maintain the hydrogen bond-accepting properties of the amide. However, there are few functional groups, which are capable of preserving the hydrogen bond-donating properties of the amide.

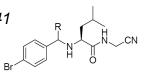
In this situation, trifluoroethylamines were identified as amide isosteres.



reducing the basicity of the amine without compromising the ability of the NH to function as a H-bond donor
 CF<sub>3</sub>CH(R)NHR' bond is close to the 120° observed with an amide
 C-CF<sub>3</sub> bond is as polar as C=O bond

#### application (inhibitors of cathepsin K)

Bioorg. Med. Chem. 2005, 15, 4741



The replacement of an amide with a trifluoroethylamine leads to high potency, high selectivity and metabolic stability.

The role of the CF<sub>3</sub> group was explored in a brief SAR study. (right Table) And compound 6 has been modeled into a Cat K crystal structure.

Compound	IC <sub>50</sub> (nM)			
	R	Cat K <sup>a</sup>	$R_{ m f}^{\  m b}$	$pK_a^c$
6	CF <sub>3</sub>	0.9	0.40	1.3
15	Н	802	0.05	6.7
16	$CH_3$	988	0.03	6.7
17	$CF_2CF_3$	2.4	0.42	1.8
18	4-MeSO <sub>2</sub> Ph	2.5	0.38	4.6
19	CN	30	0.67	0.7

Humanized rabbit enzyme.

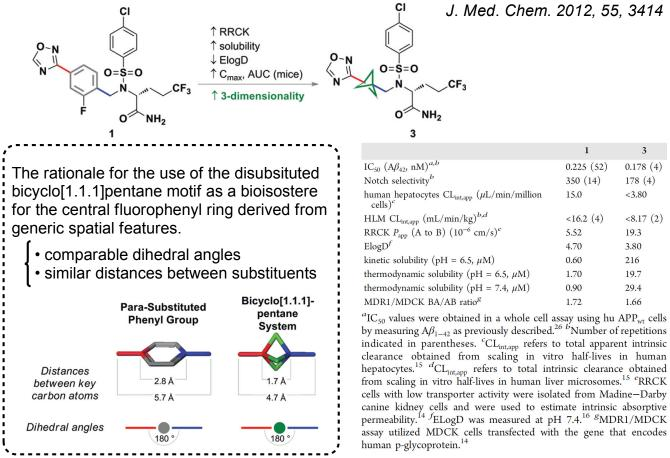
<sup>b</sup> TLC on SiO<sub>2</sub> plates with 40% EtOAc/1% HOAc/hexanes.

<sup>c</sup> Calculated using ACD/p $K_a$ .

- Low basicity allows the excellent H-bond to Gly66.
  The CF<sub>3</sub> group attached to an sp<sup>3</sup> carbon orients itself perpendicular to the aromatic ring and stabilizes the aromatic ring in its bioactive conformation.
  The sp<sup>3</sup> hybridized nitrogen allows the simultaneous formation of an optimal H-bond.

#### Phenyl Ring Isosteres

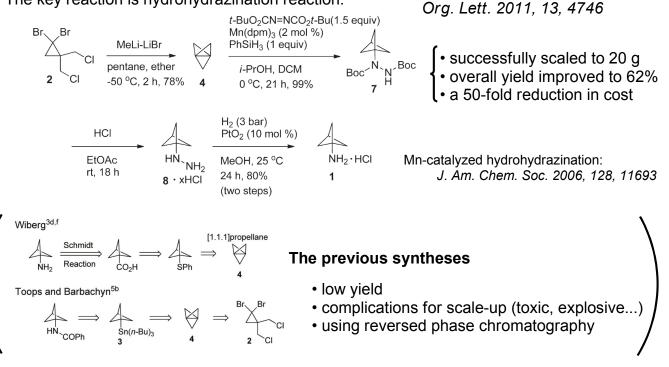
# Application of the bicyclo[1.1.1]pentane motif as a nonclassical phenyl ring bioisostere in the design of a potent and orally active $\gamma$ -secretase inhibitor



SAR studies into other fluorophenyl replacements indicate the intrinsic advantage of the **bicyclo[1.1.1]pentane** moiety over conventional phenyl ring isosteres with respect to achieving an optimal balance of properties.

#### For further application of bicyclo[1.1.1]pentane skeleton to drug discovery

Scalable synthesis of 1-bicyclo[1.1.1]pentylamine was developed. The key reaction is hydrohydrazination reaction.



## 3. Oxetanes in Drug Discovery

Oxetanes have recently gained attention as attractive, stable, and less lipophilic molecular for drug discovery.

### Physicochemical Properties of Oxetanes



What makes the oxetane a potentially attractive structual motif for drug discovery? **High polarity** and outstanding ability to function as **an acceptor of hydrogen bonds**. Metabolic and chemical **stability**.

#### Why the oxetane shows the high affinity for hydrogen bonds?

- 1. For cyclic ethers, a decrease in the ring size is accompanied by a diminution in the corresponding **endocyclic C-O-C angle**. This has the effect of exposing the oxygen atom more effectively to hydrogen-bond donors.
- 2. An increase in the **s character** of the nonbonding orbitals of the electron lone pairs renders these less available to engage in hydrogen bonding. Several studies suggest that only oxiranes experience a significant change in the hybridization associated with the electron lone pairs on the oxygen atom.

# The balance of the two effects makes oxetanes optimal among the cyclic ethers as acceptors of hydrogen bonds.

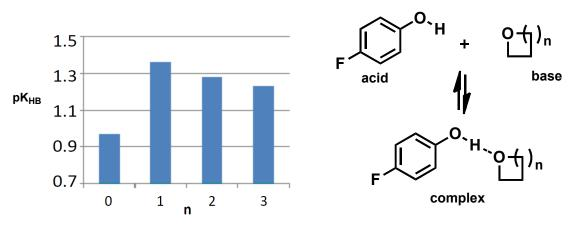
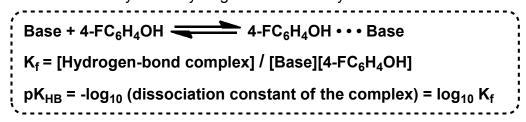


Figure: strength of association with 4-fluorophenol in cyclic ethers against ring-size

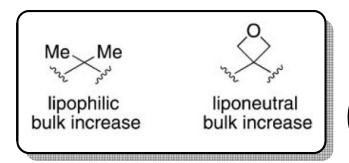
 $pK_{HB}$  shows the thermodynamic hydrogen-bond basicity.



#### Oxetanes as Isosteres

### Isosteres of gem-dimethy groups

Initially oxetanes were studied as potential surrogates for *gem*-dimethyl groups, thus allowing the introduction of enhanced polarity with a similar molecular volume.

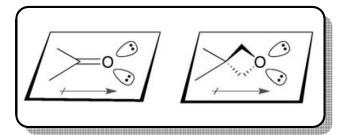


Oxetanes have the ability to graft **bulky substituents** onto a scaffold of interest **without increasing the lipophilicity**.

Having high lipophilicity leads to low aqueous solubility and fast metabolic degradation.

# Isosteres of carbonyl groups

There are liabilities associated with carbonyl groups that stem from their susceptibility to enzymatic modification and to the epimerization of adjacent stereogenic centers, as well as their inherent electrophilic reactivities and their potential for covalent binding. So oxetanes are used as chemically and metabolically **stable** isosteres of carbonyl groups.



The oxetane oxygen atom expresses a similar capacity to the C=O moiety to **accept a hydrogen bond**.

 $pK_{HB}$  for oxetane is 1.36  $pK_{HB}$  for cyclopentanone is 1.27

pK<sub>HB</sub> scale of carbonyl groups: J. Chem. Soc., Perkin Trans. 1998, 101

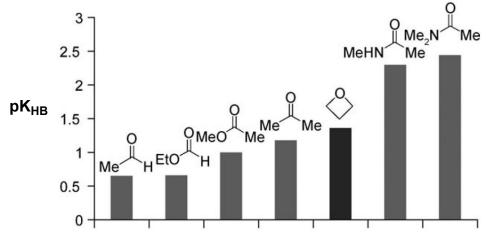
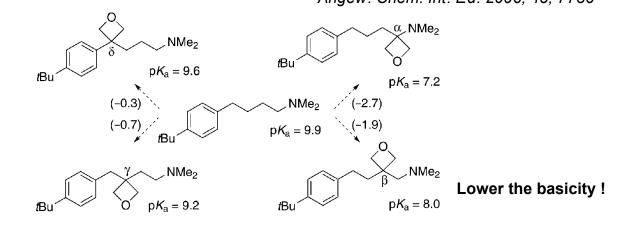


Figure: affinity of oxetane and different carbonyl compounds to act as acceptors for hydrogen bonds

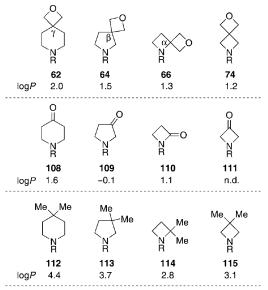
# Influence on the basicity of proximal amines

While the oxygen atom of an oxetane can donate electron density as a Lewis base, the oxetane motif itself acts as an electron-withdrawing group on neighboring functional groups. This distant-dependent inductive effect of the oxetane can be used to **temper the basicity of a proximal amine**. *Angew. Chem. Int. Ed. 2006, 45, 7736* 



## Influence on lipophilicity and solubility

Having seen that the presence of an oxetane can markedly influence the basicity of a proximal amine, it is important to assess its influence on the lipophilicity of the underlying scaffold.



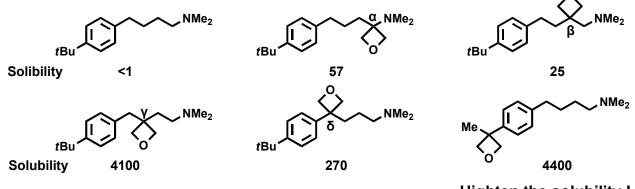
Angew. Chem. Int. Ed. 2008, 47, 4512

It is shown that an oxetane-containing molecule is typically much **less lipophilic** than the respective *gem*-dimethyl analogue, and that the corresponding carbonyl compounds are even more hydrophilic.

logP = intrinsic lipophilicity of the neutral base n.d. = not determined because of chemical instability

Lower the lipophilicity !

The themodynamic solubilities measured in buffered solutions at pH9.9 are shown below.

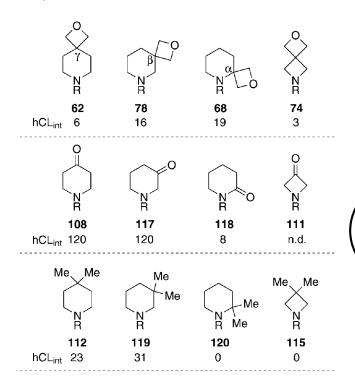


 $\mathbf{R} =$ 

Highten the solubility !

## Metabolic and chemical stability

The influence an oxetane has on oxidative phase I metabolism has been studied and compared with compounds having carbonyl or *gem*-dimethyl groups at the corresponding position.



Angew. Chem. Int. Ed. 2008, 47, 4512

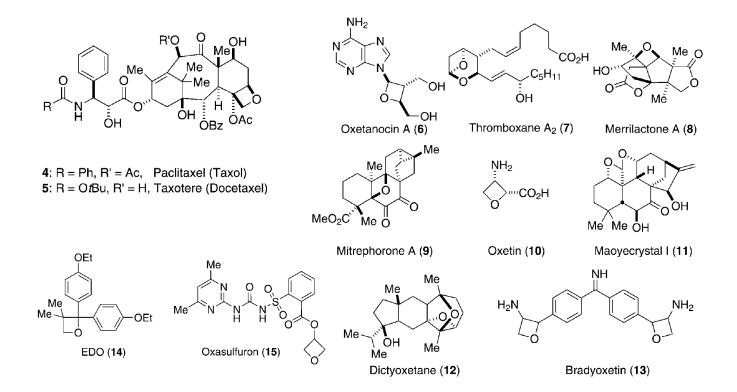
It was found that compounds bearing oxetanes tend to have a low to modest proclivity towards metabolic degradation, and that in many cases the corresponding *gem*-dimethyl or carbonyl compounds have higher intrinsic clearance rates in human liver microsomes.

 $hCL_{int}$  = intrinsic clearance rates [min<sup>-1</sup>/(mg<sub>protein</sub>µL-1)] n.d. = not determined because of chemical instability

**R** =

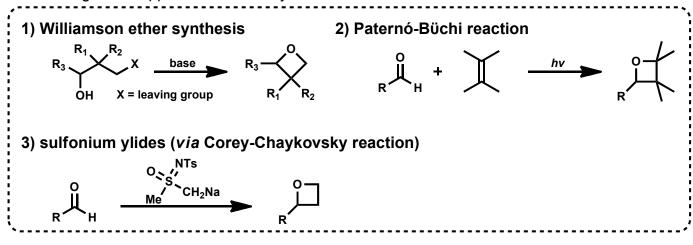
Improve metabolic and chemical stability !

#### Oxetanes in Drugs and Natural Products

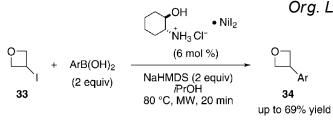


#### **Preparation of Oxetanes**

Oxetane has first been reported by Reboul in 1878. Three general approaches to the synthesis of oxetanes are shown below.



#### Preparation of 3-Aryl-substituted Oxetanes



Org. Lett. 2008, 10, 3259

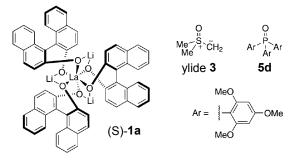
This nickel-mediated Suzuki coupling provides access to a wide range of 3-aryl-substituted oxetanes. The reaction tolerates a number of common functional groups.

#### Catalytic Asymmetric Synthesis of 2,2-Disubstituted Oxetanes

0 R 6a-6	CH <sub>3</sub> h	cat. (S)- <b>1a/5d</b> (1:1) (5 mol %) ylide <b>3</b> (1.2 equiv) 5Å M.S., THF RT, 12 h	$\begin{bmatrix} H_{3}C & O \\ R & J \\ 2a-2h \end{bmatrix}$	(20 ylide <b>3</b> 5Å M.S.	- <b>1a/5d</b> (1:1) 9 mol %) F (1.0 equiv) , 45 °C, 72 h =/hexane	H <sub>3</sub> C R 4a–4h
Entry	6	R	ee of <b>2</b> [%]	4	Yield of <b>4</b> [%] <sup>[b]</sup>	ee of <b>4</b> [%] <sup>[c]</sup>
1	6a	25	96	4a	74	99
2	6c	2	96	4c	62	99
3	6 d	CI	94	4d	86	99
4	6e	F	97	4e	85	99
5	<b>6</b> b	A-25	93	4b	88	99
6	6 f		93	4 f	68	99
7	6g		96	4g	58	> 99.5
8	6 h	H-3	97	4h	62	> 99.5

[a] Reaction was performed with 1.2 equiv of ylide **3** in THF at room temperature using 5 mol% of (S)-**1a/5d** (1:1) for the first step; for the second step, an additional 15 mol% of (S)-**1a/5d** (1:1), 1.0 equiv of ylide **3**, and *n*-hexane were added to the reaction mixture. [b] Yield of isolated oxetanes **4** (from ketones **6**) after purification by column chromatography. [c] Determined by GC or HPLC analysis.

Angew. Chem. Int. Ed. 2009, 48, 1677

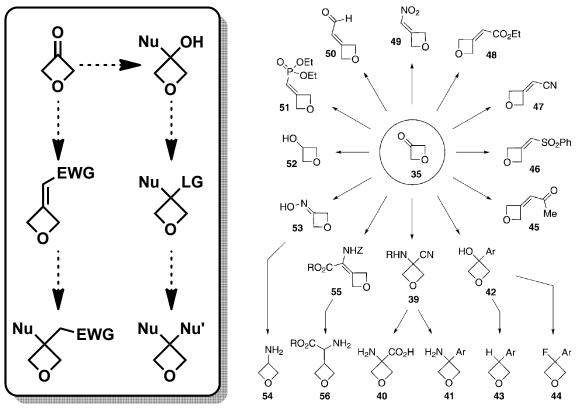


One-pot catalytic asymmetric synthesis of 2,2-disubstituted oxetanes from ketones

Chiral amplification in the second reaction between the epoxide and the ylide occur to afford oxetanes with a higher enantioselectivity than the intermediate epoxides.

### In order to get various oxetane derivatives...

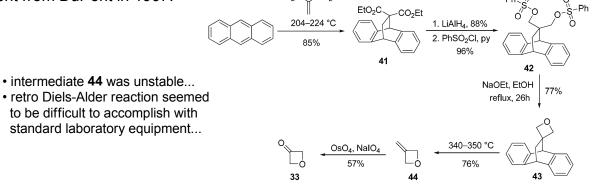
Oxetane-3-one is very useful. It can be converted to many kinds of 3,3-disubstituted oxetanes.



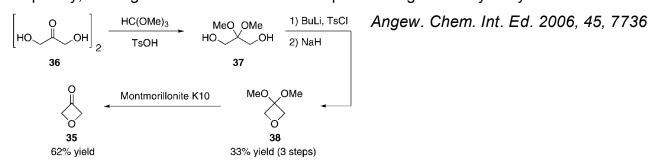
Why are 3,3-disubstituted oxetanes focused on?

This stems from the aim of not augmenting the complexity by generating a stereogenic center upon grafting an oxetane unit onto a given scaffold.

The first synthesis of oxetane-3-one in pure form and significant quantities was reported in a patent from DuPont in 1967.



Several syntheses of oxetane-3-one was reported; however, each has practical shortcomings, such as the use of preparative gas-chromatographic techniques. Consequently, a straightforward route was developed starting from dihydroxyacetone dimer.



## 4. Summary

The design and application of isosteres have inspired medicinal chemists for almost 80 years, fostering creativity directed toward solving a range of problems in drug design, including understanding and optimizing drug — target interactions and specificity, improving drug permeability, reducing or redirecting metabolism, and avoiding toxicity.

As an established and powerful concept in medicinal chemistry, the application of bioisosteres will continue to play an important role in drug discovery.

Isosterism can also contribute to the productive application in the design and optimization of catalysts in organic chemistry!!

#### **References**

review of bioisosteres: *J. Med. Chem. 2011, 54, 2529 Chem. Rev. 1996, 96, 3147* fluorine in medicinal chemistry: *ChemBioChem 2004, 5, 637* oxetanes in drug discovery: *Angew. Chem. Int. Ed. 2010, 49, 9052*